CREATE AN ACCOUNT

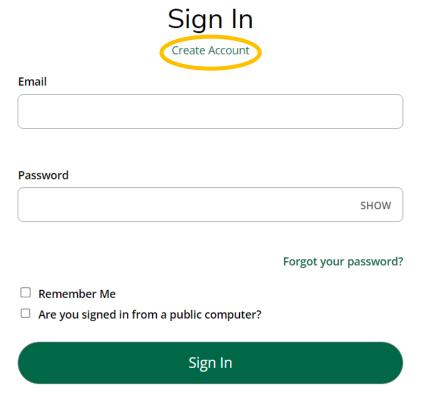
Start at the Central Community College home page

www.cccneb.edu

1) Click Apply Now.



2) A Sign In page will open. Click Create Account.



Central Community College | 1.877.222.0780 (Nebr Only) | 308-398-7901

Contact Information:

3) Enter your contact information. <u>Use your official legal name</u>.

Example: Samantha not Sam; James not Jim; Robert not Bob

4) To choose a preferred name use the "Chosen Name Options" field.

Central COMMUNITY COLLEGE SIGN IN	CREATE ACCOUNT	APPLY ONLINE	EVENTS	
Croato	Account			
	Account			
Contact Information Central Community College acknowledges that There are circumstances where your legal nar Legal First Name *	ne is required by law. Plea	s other than their legal na ase provide your legal na ast Name *	name to identify themselves. ame where requested.	
Chosen Name Options: Please select from the options below if you we	ould prefer to use anythin	g other than your legal I	name.	Preferred Name Use the drop
Use My Legal Names as shown				down to select.
Do you have a former last name to list?				
No	•			
Primary Email Address *	Confirm	Primary Email Address	5*	
Birth Date (MM/DD/YYYY) Please make sure to select the correct year.	Gender		v	Phone Numbers use the format shown.
Cell Phone (###-###-####)	May we t	ext you on your cell pho	one?	
		es O No		
Home Phone (###-####)	Preferred	Method of Contact		
	Any		~]	
Check box if address is outside the U.S. of Mailing Address	r Canada			
City				
State/Province	ZIP/Posta	ıl Code		
	•			
Country				
	~			

High School Information:

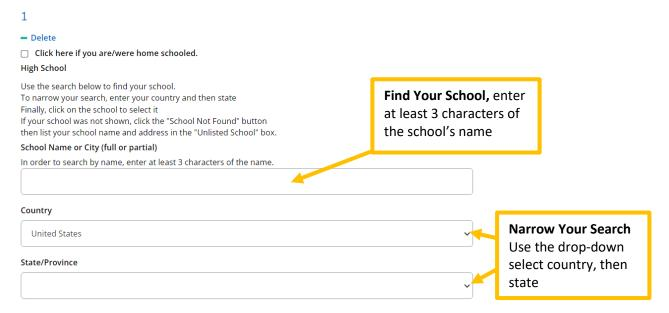
5) Find your high school. Click Add.

High School Information

High school students/graduates, please click 'Add' to add your High School information.



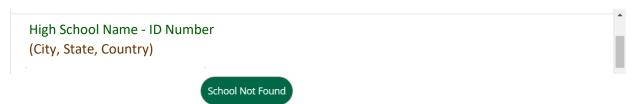
6) Search for your school.



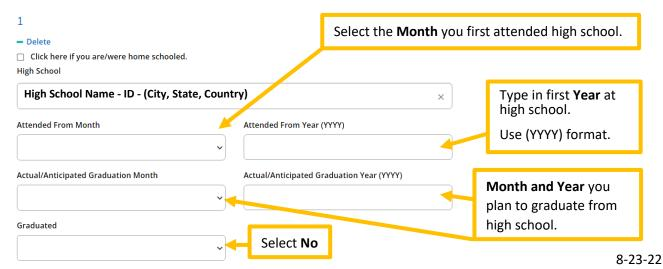
7) <u>Select your high school</u> from the drop-down list.

Search Results

The first 30 results are returned. Please refine your search criteria if your school is not listed.



8) Complete the years you attended high school.



Campus Visit:

9) Select Yes or No for these questions.

Campus Visit	
To schedule your campus visit now, click here. Would you like us to contact you for a visit?	
Yes • No	
My family's primary language is Spanish	
Yes No	

Your Plans:

10) Complete all fields.

	Your Plans	
	l plan to be a	
	DEFINITIONS OF STUDENT TYPE:	
	High School Student taking college course: Early College or Dual Credit New Student: First time attending CCC Former CCC Student: Previously attended CCC Guest Student: Course only. Not pursuing a Certificate, Diploma or Degree at CCC Transfer Student: Students who have attended another college/university seeking to transfer to CCC	Choose "High School student taking a college course."
Select the Year you will graduate	International Student: Primary address is outside of the United States High School student taking a college course I plan to graduate in I plan to start these courses in the	Select the Term you plan to take your first college course while in high school.
from high school.	I plan to start college in *	I Year that you will start college.

Primary Program of Interest:

11) Please review programs. Select Program of Interest and Location.

Primary Program of Interest	
Primary Program of Interest	Location
•	•

Account Information:

12) Create a password then click Create Account.

Account Information	Your password must be at least 6 characters.
Your password must be a minimum of 6 characters in length.	
Password * Con	firm Password *
Create Account	

The "My Account" page will display and You are done!